<u>Mi tiempo libre</u>

Year 7 Module 2 - homework booklet Nombre: Clase:





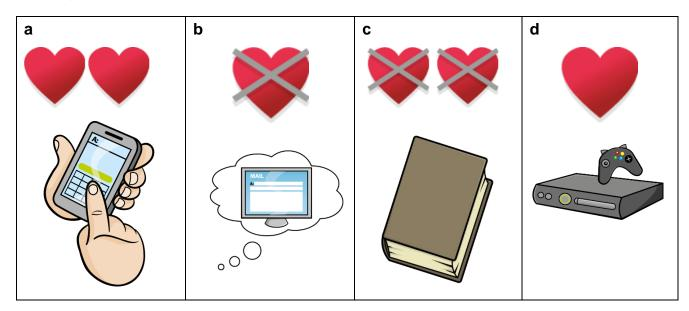
You should comp**ete homework once every t**wo weeks in Spanish and each task should take you approximately 30-45 minutes.

Your teacher will let you know which tasks below you must complete, and which ones are optional.

Task	Task title	Summary	Date due
1	Translation into English: Things I like	Complete these translation tasks to practice using opinions	
2	ActiveLearn	A mixture of listening, reading, vocab and grammar activities from units 1 &2	
3	Translation into Spanish: Activities	Translate these 5 sentences to practice activities and weather phrases.	
4	Vocabulary Learning	Learn to understand, say and spell this sports vocabulary	
5	Vocabulary Learning	Learn to understand, say and spell this vocabulary fpr places in the town	
6	La hora	Complete this worksheet to practice telling the time	

Task One – Translation into English: Things I like

A Write the correct letter for each Spanish sentence, then translate it into English.



- 1 Me gusta jugar a los videojuegos.
- 2 No me gusta nada leer.
- 3 Me gusta mucho mandar SMS.
- 4 No me gusta escribir correos.

B Read the Spanish sentences and complete the English translations.

- 1 Me gusta ver la televisión y leer.
 - _____ watching TV and _____.
- 2 Me gusta mandar SMS, pero no me gusta escribir correos.

_ _____ sending text messages, but I don't like ______

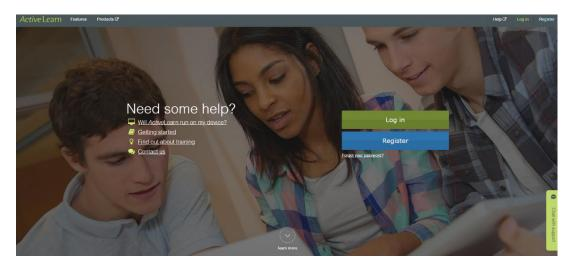
3 No me gusta leer porque es aburrido.

_____ reading because it is boring.

4 Me gusta mandar SMS porque es divertido.

_____ sending text messages ______ it _____ fun.

<u> Task Two – ActiveLearn – Mixed tasks on units 1&2</u>



https://www.pearsonactivelearn.com/app/home

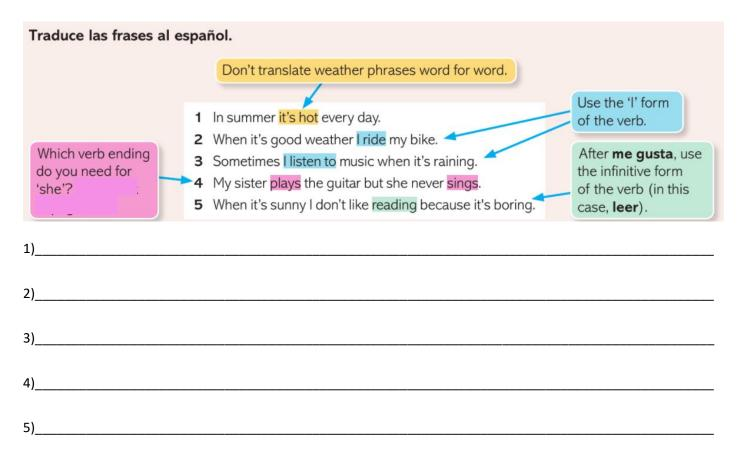
Log in to ActiveLearn using the details on the sticker in your planner. Complete the tasks set by your teacher. Spend approximately 30 minutes completing these tasks to the best of your ability.

Login help: Username: FirstnameSurnameYearyoustarted Eg: SarahSmith18 Password: Benjamin1

There are some exceptions to this rule where you may share your name with another user – always check the sticker in your planner if you cannot logon.

Task Three – Translation into Spanish: Activities

Translate these sentences into Spanish. Read the guidance notes carefully. Do not use an internet translator – it will not help you learn, and it will be clear to your teacher as the translator will probably use different words to the ones you have learnt in class.



<u> Task Four – Vocabulary Learning</u>

Continue to learn to understand, say, spell these sports. Use some of the techniques below to help you learn.

¿Qué deportes haces? What sports do you do?							
Hago artes marciales.	l do martial arts.	Juego al tenis.	l play tennis.				
Hago atletismo.	I do athletics.	Juego al voleibol.	l play volleyball.				
Hago equitación.	l do/go horseriding.	¡Me gusta!	l like it!				
Hago gimnasia.	I do gymnastics.	¡Me gusta mucho!	l like it a lot!				
Hago natación.	l do/go swimming.	¡Me gusta muchísimo!	I really, really like it!				
Juego al baloncesto.	l play basketball.	¡Me encanta!	I love it!				
Juego al fútbol.	l play football.						

Extension:

hacemos

hacéis

hacen

Los días de la semana	The days of the week	K	
lunes	Monday	domingo	Sunday
martes	Tuesday	los lunes	on Mondays, every
miércoles	Wednesday		Monday
jueves	Thursday	los martes	on Tuesdays, every
riernes Friday			Tuesday
sábado	Saturday		-
Cramática Hacer (to do) is an important irregular verb. The c changes to g in the 'l' form. Learn it by heart. hago I do haces you do hace he/she does	juega ne/sne plays	juegan tney play	

- Look, cover, say, write, check.
- Vocab fold

we do you (plural) do

they do

- Get a friend or family member to test you.
- Teach the words to someone else in your family.
- Make flashcards with the Spanish word/phrase on one side and English or a picture on the other.
- Make links to other words/images to help you: eg: equitación (= horseriding equestrian in English is to do with horses)
- Repeat the words with a rhythm or tune.
- Record the words as a voice note on your phone in Spanish and English and listen to them repeatedly.

Task Five – Vocabulary Learning

Continue to learn to understand, say, spell these places in the town. Use some of the techniques below to help you learn.

¿Qué hay en tu ciudad? What is there in your town?					
Hay	There is	una universidad	a university		
un castillo	a castle	En	ln		
un centro comercial	a shopping centre	mi barrio	my neighbourhood		
un estadio	a stadium	mi ciudad	my town, my city		
un mercado	a market	mi pueblo	my village, my small town		
un museo	a museum	No hay museo.	There isn't a museum.		
un parque	a park	No hay nada.	There's nothing.		
una piscina	a swimming pool	unos museos	some museums		
una plaza	a square	unas tiendas	some shops		
un polideportivo	a sports centre	muchos museos	a lot of museums		
un restaurante	a restaurant	muchas tiendas	a lot of shops		
una tienda	a shop				

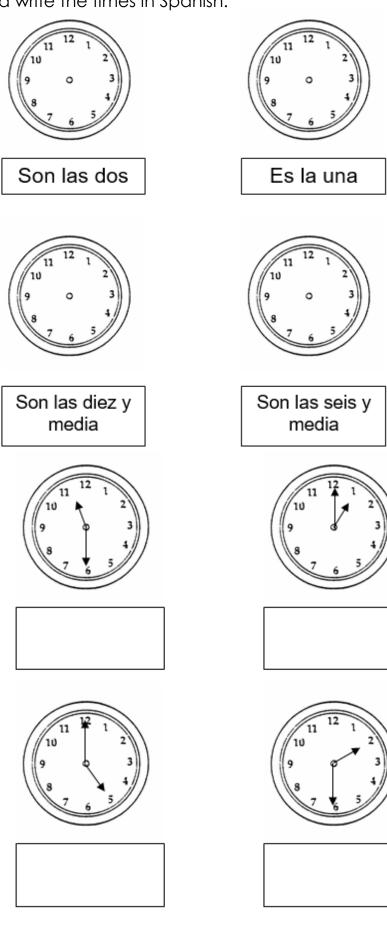
- Look, cover, say, write, check.
- Vocab fold
- Get a friend or family member to test you.
- Teach the words to someone else in your family.
- Make flashcards with the Spanish word/phrase on one side and English or a picture on the other.
- Make links to other words/images to help you: eg: polideportivo (poli = many deporte=sports, you can do many sports in the sports centre)
- Repeat the words with a rhythm or tune.

Record the words as a voice note on your phone in Spanish and English and listen to them repeatedly.

<u> Task Six – La hora</u>

Put the hands on the clocks and write the times in Spanish.





¿Qué hora es?-Challenge

